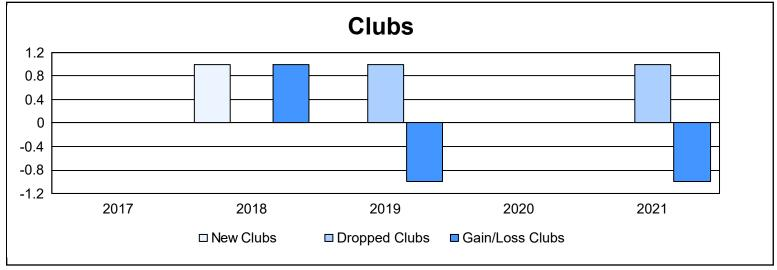
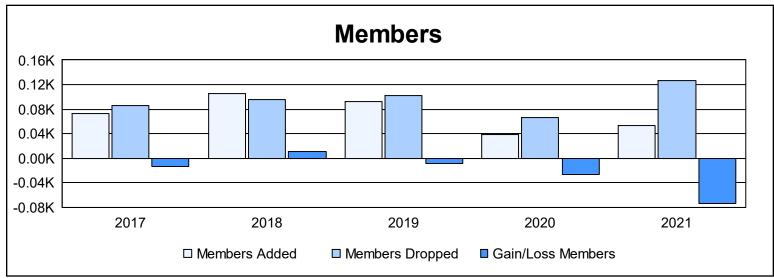
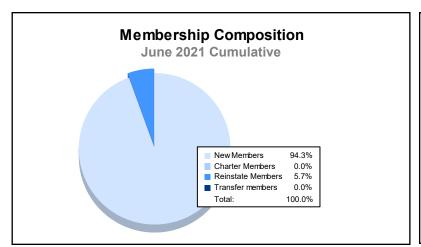
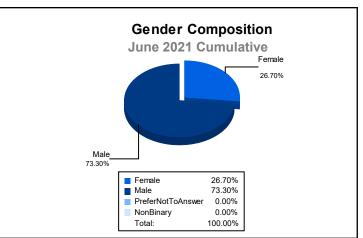
District 8 N As of June 2021 Cumulative

Year	New Clubs	Dropped Clubs	Gain/ Loss Clubs	New Members	Charter Members	Reinstate Members	Transfer Members	Total Member Added	Total Members Dropped	Gain/ Loss Members
2016-2017	0	0	0	63	1	3	5	72	86	-14
2017-2018	1	0	1	79	25	1	1	106	95	11
2018-2019	0	1	-1	88	1	3	1	93	102	-9
2019-2020	0	0	0	36	0	2	1	39	66	-27
2020-2021	0	1	-1	50	0	3	0	53	126	-73
Average	0	0	0	63	5	2	2	73	95	-22









MBR0065 Page 2 of 2 8/17/2021 9:41:05AM